

Jojo



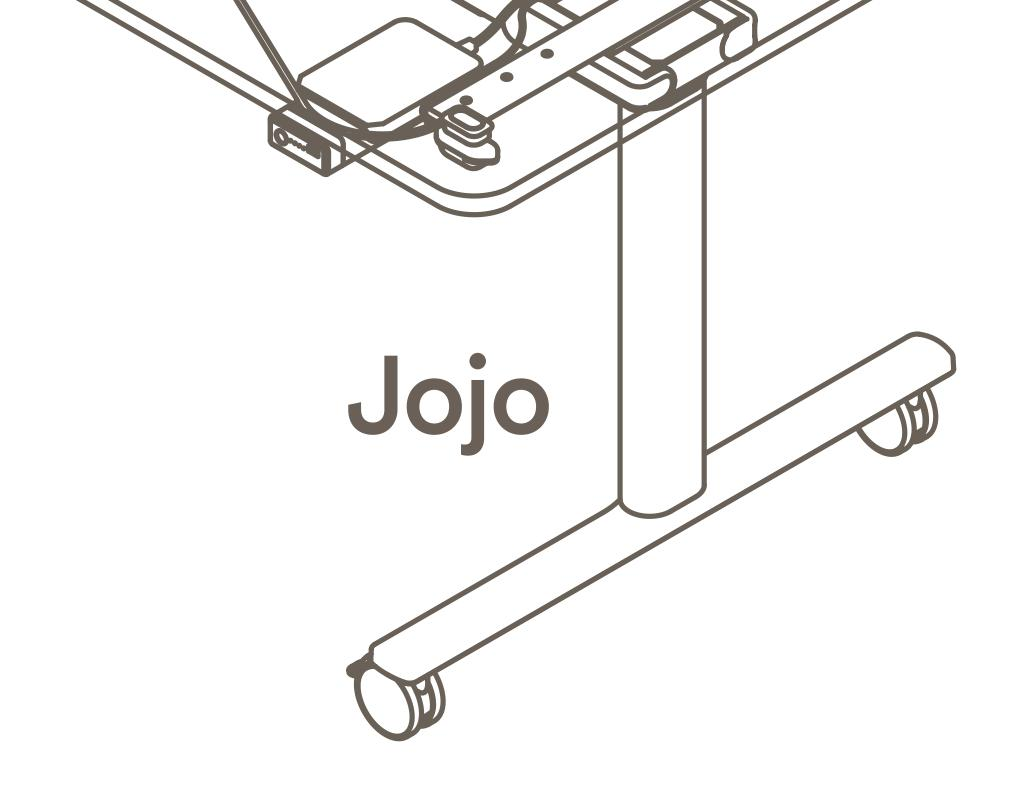
Specification Guide

Jojo

The Jojo Electric Height-Adjustable + Folding is the latest table system from Thinking Works.

It's unique oval profile, sitting, standing and storage functionality provides countless possibilities and flexibility to suit any workplace environment.

JOJO_TECHNICAL SPECIFICATION - 08/06/22



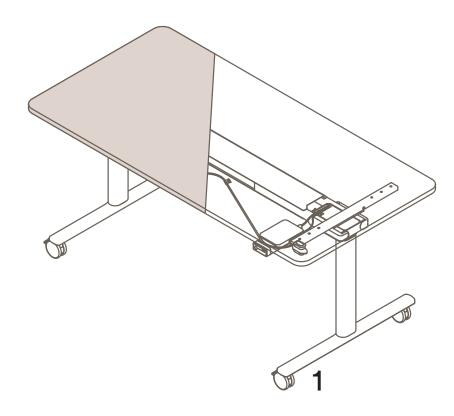
Jojo Finishes

1. Frame Powdercoat

All steel frame is available in Noir and Blanc powdercoat.



BLANC



Colours are representative only, please check with your Thinking Works consultant to view samples of any specific colour.

JOJO_TECHNICAL SPECIFICATION - 08/06/22

Jojo Features

Dimensions

Minimum Height 710mm Maximum Height 1330mm (Dimensions to underside of worktop)

Weight Capacity 45kg

(Evenly Distributed Load including worktop) (Maximum Point Load 30kg)

Functions

- Soft touch silicon handset with up + down control
- Rechargeable battery system for wireless operation
- Built-in Impact Stop Function
- 3 Stage lifting Column with Spindle Drive
- Travel Speed = 35mm/Second
- Noise < 50dB
- Castor feet for office mobility

Battery System

- Lithium Ion battery pack with 2.2AH capacity
- 40 up/down cycles from a charged battery
- 4 LED indicator shows remaining charge
- Audible "beep" when battery needs charging
- Worktop mounted for insertion and removal
- USB port for charging mobile phones
- Battery standby power consumption 0.1W

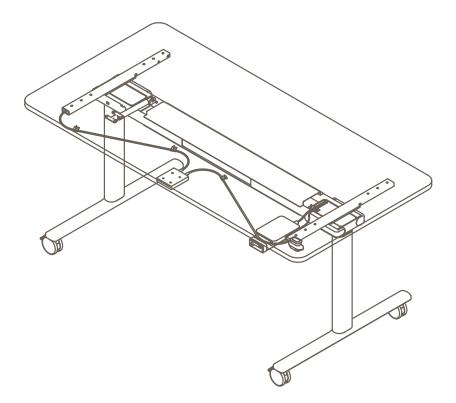
Warranty

Electric Frame 10yrs Electrical Components 5yrs

Country of Origin

Australia

For additional Techincal Information, please check with your local Thinking Works consultant.



Jojo Electric Height Adjustable + Folding

Materials Information

JJE-1000

Frame Finish

Powdercoat Steel

- a. Noir
- b. Blanc

Castor Finish

- a. Black
- b. White

Control Box & Handset Finish

a. Black

Operating Noise Level

<50Db

Height Range

710mm to 1330mm to underside of worktop

Travel Speed

35/mm per second

Battery System

40 up/down cycles from a charged battery

Handset

Soft touch silicon handset with up + down control

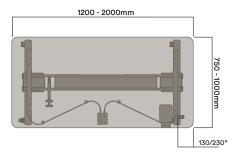
Maximum inc. worktop 45kg Maximum Point Load 30kg

Notes:

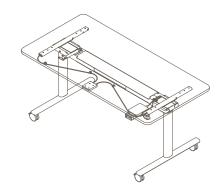
* Worktops 1200-1800mm long have 130mm overhang at endsof the table.

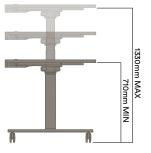
Worktops 1801-2000mm long have longer overhang at the ends of the table up to 230mm.

**Folded footprint of table is 750mm wide. Each additional stacked table adds 220mm.















info@ergostyle.co.nz 03 366 8810 Christchurch showroom now located at 1091 Ferry Road, Ferrymead Genius Co-Working

JOJO_TECHNICAL SPECIFICATION - 08/06/22